

## **COVID-19 Vaccine Roll-out**

19 January 2022

## **Total vaccine doses**

Australia's COVID-19 **Vaccine Roadmap** 

> Data as at: 18 Jan 2022

19,625,069

people have had at least one dose

>95%

of people over the age of 16 have had at least one dose

people are fully vaccinated 92.7% of people over the age of 16 are



5,553,110

fully vaccinated

who have received more than two doses

people over the age of 18

\*Administration state breakdown indicates state in which a vaccine was administered



46,720,255 total vaccine doses administered nationally as at 18 January

**+321,959** recorded in the last 24 hours

**NSW** 14,905,674 (+101,572 daily increase)

12,288,220 (+76,918 daily increase)

9,063,410 (+60,746 daily) increase)

4,643,434 (+40,606 daily) increase)

TAS 1,033,857 (+6,370 daily increase)

SA 3,189,443 (+23,491 daily) increase)

**ACT** 1,138,296 (+9,090 daily increase)

NT 457,921 (+3,166 daily)increase)

<sup>\*\*</sup>Overall dose count includes instances of more than two doses per person in a small number of cases

## **Booster Vaccinations**

Australia's COVID-19
Vaccine Roadmap

Data as at: 18 Jan 2022



**5,553,110** total people over the age of 18 years old who have received more than two doses nationally

**+236,338** people who have received more than two doses nationally in the last 24 hours

NSW 1,852,702 (79,245 daily increase)

VIC 1,422,745 (59,195 daily increase) QLD 1,050,459 (42,801 daily increase)

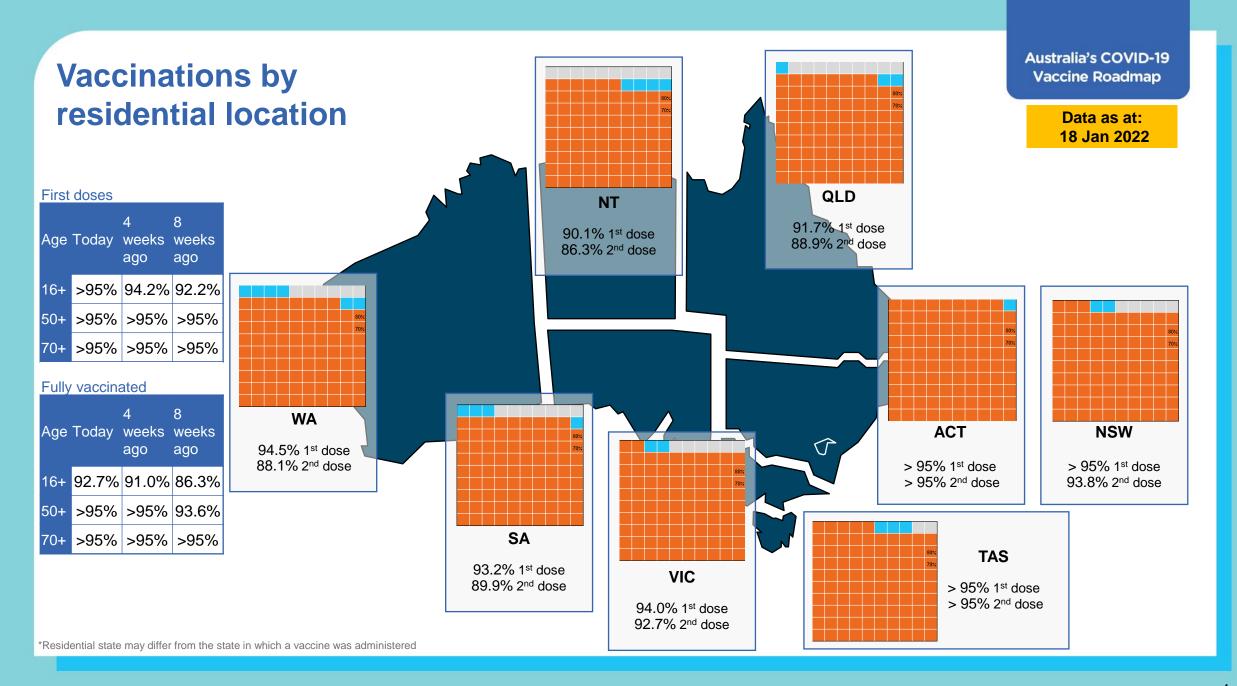
WA 509,846 (25,368 daily increase)

TAS 123,152 (4,581 daily increase) SA 402,249 (16,659 daily increase) ACT 114,462 (5,210 daily increase)

NT 46,601 (1,941 daily increase)

30,894

doses administered to persons residing in other territories or with missing residential information



## Commonwealth and Jurisdiction vaccine doses administered

Australia's COVID-19 **Vaccine Roadmap** 

> Data as at: 18 Jan 2022



18,239,528

doses administered by state and territory facilities

+67,990

recorded in the last 24 hours

28,480,727

doses administered by commonwealth facilities

+ 253,969

recorded in the last 24 hours

**27,289,221** total vaccine doses administered in primary care settings

**1,191,506** total vaccine doses administered in aged care and disability settings



46,720,255 total vaccine

doses administered nationally as at 18 January

+ **321,959** recorded in the last 24 hours

NSW	Jurisdictions	Commonwealth	
Cumulative	4,669,126	10,236,548	
Daily increase	14,122	87,450	

VIC	Jurisdictions	Commonwealth	
Cumulative	5,227,248	7,060,972	
Daily increase	15,724	61,194	

QLD	Jurisdictions	Commonwealth	
Cumulative	3,468,496	5,594,914	
Daily increase	11,150	49,596	

WA	Jurisdictions	Commonwealth	
Cumulative	2,012,048	2,631,386	
Daily increase	10,054	30,552	

TAS	Jurisdictions	Commonwealth	
Cumulative	529,661	504,196	
Daily increase	1,857	4,513	

SA	Jurisdictions	Commonwealth	
Cumulative	1,488,569	1,700,874	
Daily increase	9,025	14,466	

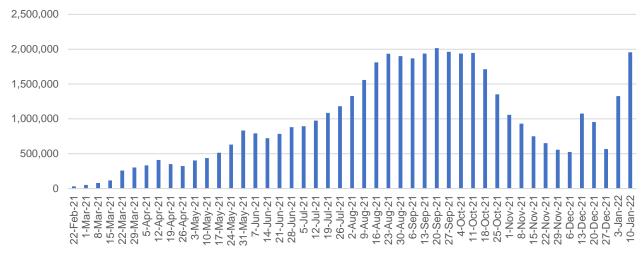
ACT	Jurisdictions	Commonwealth	
Cumulative	576,125	562,171	
Daily increase	4,400	4,690	

NT	Jurisdictions	Commonwealth	
Cumulative	268,255	189,666	
Daily increase	1,658	1,508	

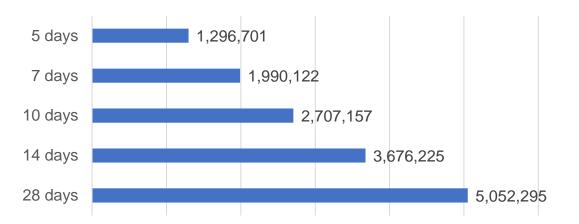
## **Vaccine milestone charts**

Data as at: 18 Jan 2022 Australia's COVID-19
Vaccine Roadmap



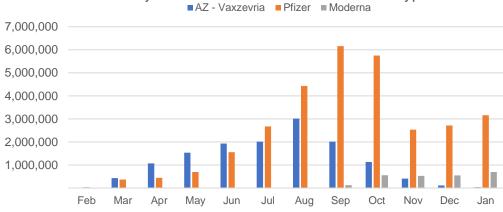


#### **Doses Reported**

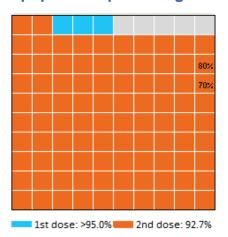


\*Sourced from the Australian Immunisation Register.

### Doses by administration month and vaccine type



#### Eligible population percentage coverage



\*Each square represents 1% of the national population. Squares are filled as milestones are achieved.

## Doses by age and sex

First and second doses by age and sex

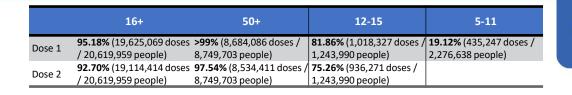
97.31%

12 to 15 % with dose 2

75.26%

78.30%

69.10%



Dose 1 Dose 2 Population

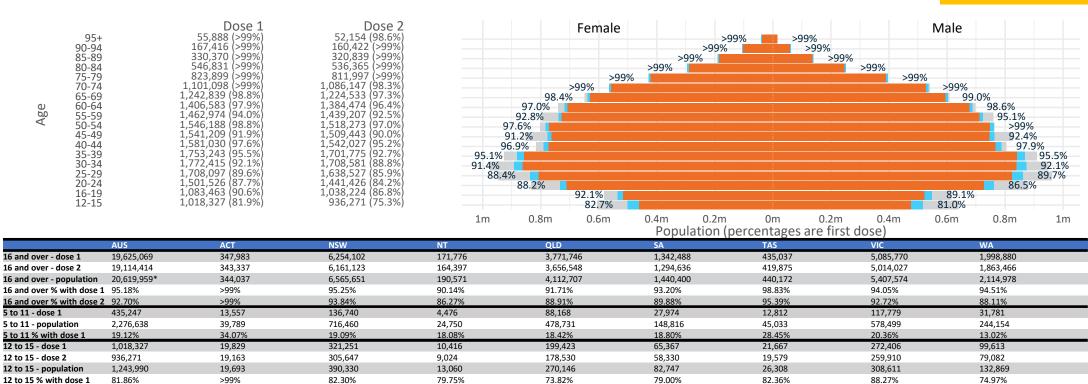
74.42%

84.22%

Australia's COVID-19
Vaccine Roadmap

**Data as at:** 18 Jan 2022

59.52%



66.09%

70.49%

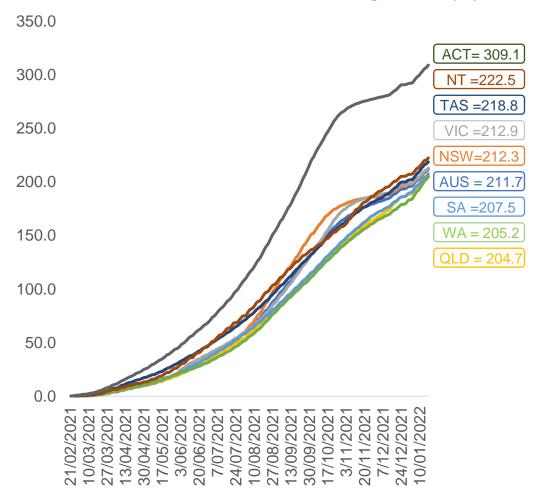
<sup>\*</sup>National population will not equal sum of listed jurisdictions due to a small number of people counted in national population residing in some 'other' territories. Sum of state doses will not add to national total as some records are unable to be geocoded to a State or Territory.

\*National population residing in some 'other' territories. Sum of state doses will not add to national total as some records are unable to be geocoded to a State or Territory.

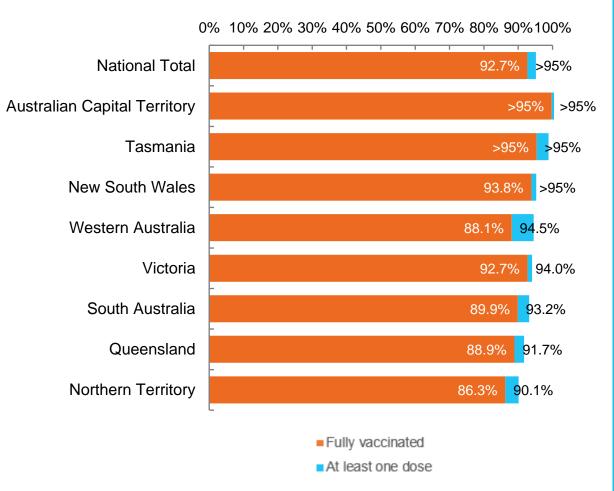
## **Vaccinations by location**

Data as at: 18 Jan 2022 Australia's COVID-19
Vaccine Roadmap

#### Cumulative total doses administered vs eligible state populations\*



#### First and Second Doses by residential location



<sup>\*</sup>Not an indication of percentage vaccinated, numbers will exceed 100 due to multiple doses required per person of the population. All doses are included for those aged 12 and above, and are based on vaccination provider location.

## **Aboriginal and Torres Strait Islander peoples** Number of people vaccinated

Data as at: 18 Jan 2022 **Updated weekly**  Australia's COVID-19 **Vaccine Roadmap** 



422,837

people over the age of 16 have had at least one dose

**80.7%** 

of people over the age of 16 have had at least one dose



389,157

people over the age of 16 are fully vaccinated

74.3%

of people over the age of 16 are fully vaccinated



44,618 (62.6%)

people aged 12-15 years have had at least one dose **173** Aboriginal community controlled health services (ACCHS)

VIC WA

**NSW** ACT NT QLD SA TAS

Medicare Address State##	Individuals Dose 1	Individuals Dose 1 %	Individuals Dose 2	Individuals Dose 2 %
Australian Capital Territory	4,912	90.9%	4,767	88.2%
New South Wales	136,460	86.3%	132,696	84.0%
Northern Territory	40,694	86.3%	36,609	77.6%
Queensland	111,437	78.0%	101,243	70.9%
South Australia	19,123	75.9%	16,982	67.4%
Tasmania	14,457	86.5%	13,652	81.7%
Victoria	35,378	88.8%	34,339	86.2%
Western Australia	45,410	71.6%	36,609	57.8%
Unknown/Other Territories	14,966	59.0%	12,260	48.4%
Totals	422,837	80.7%	389,157	74.3%

<sup>\*</sup>Identifying as Aboriginal and Torres Strait Islander is optional and the estimated population may be under reported.

<sup>\*\*</sup>Includes all Aboriginal and Torres Strait Islander peoples who have received a vaccination, not limited to those administered in an ACCHS setting

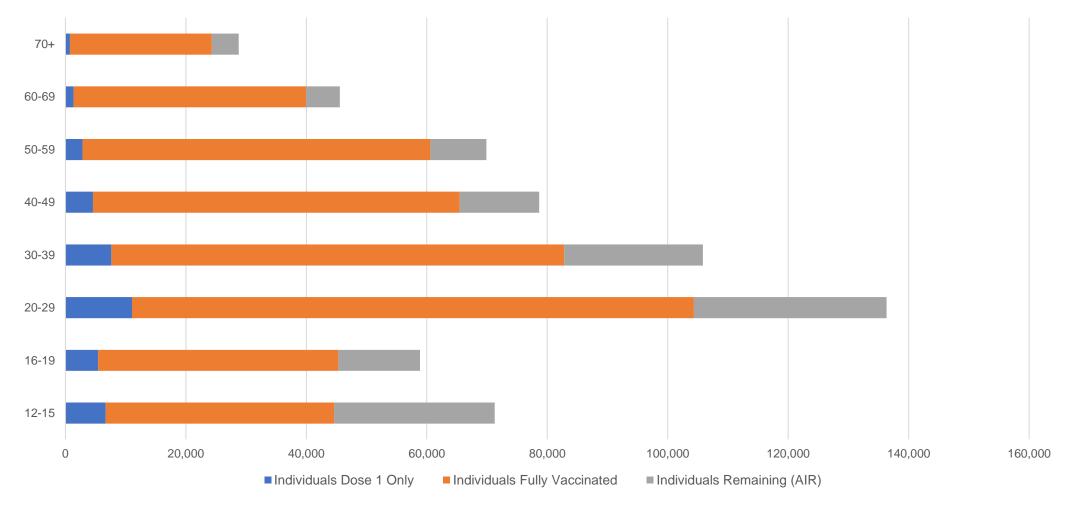
<sup>#</sup>ACCHS in the ACT are currently operating as a Commonwealth Vaccine Clinics so not included to avoid double counting

<sup>##</sup>The above table includes all identified Aboriginal and Torres Strait Islander people who are aged 16 and above by their state of residence.

# Aboriginal and Torres Strait Islander peoples Number of people vaccinated by age

Data as at: 18 Jan 2022 Updated weekly

Australia's COVID-19 Vaccine Roadmap



## **Commonwealth primary care**

Data as at: 18 Jan 2022 Australia's COVID-19 **Vaccine Roadmap** 



**Primary care vaccine administration sites** 

5,707 137 173 3,485 GPs CVCs **ACCHS Pharmacies** 



27,289,221 total vaccine doses administered primary care settings as at 18 January

(+48,315 daily)

increase)

**+ 251,777** recorded in the last 24 hours

### Primary care vaccinations by provider type

	Doses administered Daily increase 7 day increas				
General Practice* includes other Commonwealth	23,083,256	176,058	986,952		
Pharmacy	4,205,965	75,719	443,017		

**NSW** 9,713,199 (+86,929 daily increase)

TAS

487,521

(+4,450 daily

increase)

SA 1,628,279 (+14,143 daily increase)

VIC 5,347,420 6,790,202 (+60,363 daily increase)

> 431,567 (+4,413 daily increase)

2,521,910 (+29,632 daily increase)

169,934 (+1,437 dailyincrease)

199.189

doses administered to persons residing in other territories or with missing residential information

\*General practice includes Commonwealth Vaccination Clinics, Aboriginal Community Health Centres, Royal Flying Doctor Service and other Commonwealth vaccination facilities

## Commonwealth aged care and disability doses administered

Australia's COVID-19 Vaccine Roadmap

**Data as at: 18 Jan 2022** 



**1,191,506** (+ 2,192 last 24 hours)

Total vaccine doses administered in aged care and disability facilities as at 18 January

Number of doses administered as part of the Commonwealth aged and disability care rollout

NSW 542,357 (+110 daily increase) VIC 222,276 (+736 daily increase)

QLD 186,165 (+416 daily increase) WA 88,693 (+496 daily increase)

TAS 21,198 (+18 daily increase)

\$A 79,290 (+293 daily increase)

ACT 15,595 (+12 daily increase) NT 6,662 (+6 daily increase)

doses administered to persons residing in other territories or with missing residential information

<sup>\*</sup>Sourced from the Australian Immunisation Register. Includes all persons vaccinated at participating residential aged care, disability and related industry settings.

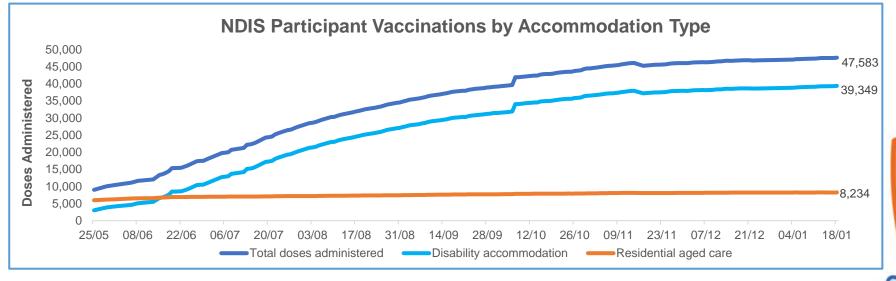
<sup>\*\*</sup>State level breakdown indicates the residential location and may not align to the state in which the vaccination occurred.

## Vaccination rate of people with disability and the disability workforce

Australia's COVID-19 Vaccine Roadmap

## Phase 1a – People with disability living in shared accommodation

Data as at: 18 Jan 2022\*



	Total people with at least one dose	People fully vaccinated	Total number of individuals in cohort	Total doses administered	% People with at least one dose	% People fully vaccinated
NDIS participants living in shared accommodation **	24,120	23,463	27,603	47,583	87.4%	85.0%
NDIS screened workers ***	237,431	232,445	267,670	469,876	88.7%	86.8%

<sup>\*</sup> Updates are available Monday to Friday on participants, and bi-weekly for workers, numbers may be up to four days old.

Source: Linkage between National Disability Insurance Agency data, NDIS Quality and Safeguards Commission data and the Australian Immunisation Register.

<sup>\*\*</sup> Shared accommodation means two or more people with disability living in shared residential accommodation and NDIS participants living in Residential Aged Care accommodation as per the eligibility criteria of Phase 1a. The number of residents changes over time and refinement of methodology can lead to corrections in totals.

\*\*\* Total number of workers within the NDIS Commission Worker Screening database who have ever been successfully screened and linked to an NDIS registered

## Residential aged care vaccination rollout

Residential aged care facilities status

100%

170,659

174,823

Commonwealth facilities visited (2,590 planned sites)

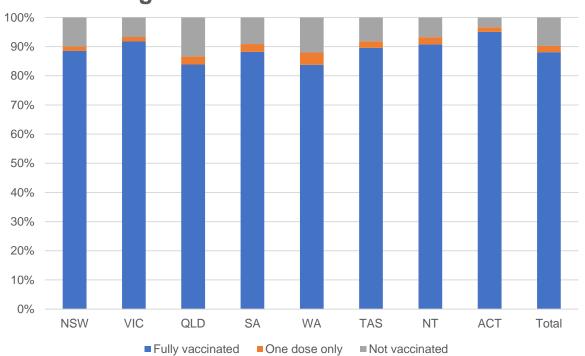
People fully vaccinated

People with at least one dose

Australia's COVID-19
Vaccine Roadmap

**Data as at: 18 Jan 2022** 

### Aged care resident vaccinations



#### Aged care worker vaccinations

Jurisdictions	Total workers with at least one dose	Workers fully vaccinated	% Workers with at least one dose	% Workers fully vaccinated
NSW	78,473	78,434	98.5%	98.4%
VIC	70,875	70,875	99.3%	99.3%
QLD	48,889	48,868	99.8%	99.8%
SA	27,384	27,324	99.1%	98.9%
WA	23,840	23,763	99.9%	99.6%
TAS	7,552	7,537	99.4%	99.2%
NT	834	833	100.0%	99.9%
ACT	2,914	2,914	95.9%	95.9%
Total	260,761	260,548	99.1%	99.1%

Source: My Aged Care Portal vaccination progress

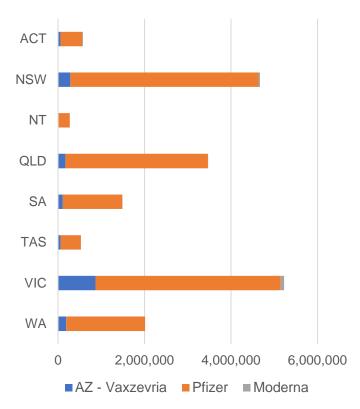
<sup>\*</sup>Status updates are provided by facilities at least once per week. Reporting is updated Monday to Friday to encompass different facility updates being made on different days.

Data is sourced directly from Aged Care Service Providers and is not drawn or closely aligned with data from AIR due to inconsistencies and potential lags in uploading of records.

**Data as at:** 18 Jan 2022

## **Jurisdiction administered**

Total vaccine doses administered in State and Territory clinics as at 18 January





18,239,528 total vaccine doses administered

in State and Territory clinics as at 18 January

- + 67,990 recorded in the last 24 hours
- **+ 545,304** recorded in the last 7 days

NSW 4,669,126 (+14,122 daily increase)

VIC 5,227,248 (+15,724 daily increase) QLD 3,468,496 (+11,150 daily increase)

WA 2,012,048 (+10,054 daily increase)

TAS 529,661 (+1,857 daily increase) **SA**1,488,569
(+9,025 daily increase)

ACT 576,125 (+4,400 daily increase)

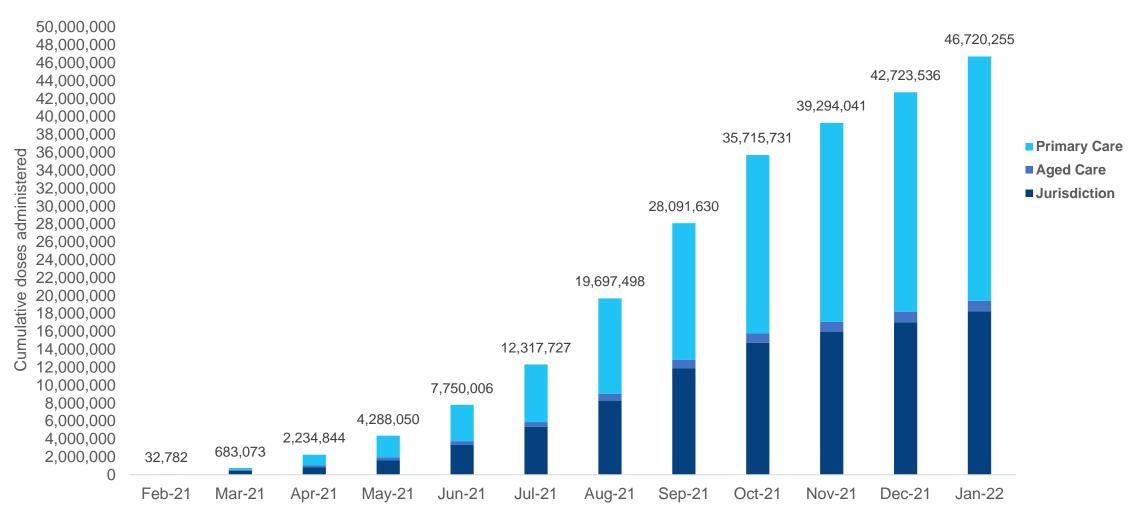
NT 268,255 (+1,658 daily increase)

<sup>\*</sup>Sourced from the Australian Immunisation Register. Numbers are calculated as difference in daily cumulative reported numbers to allow for historical corrections.

Australia's COVID-19
Vaccine Roadmap

## **Cumulative doses administered by channel**

Data as at: 18 Jan 2022

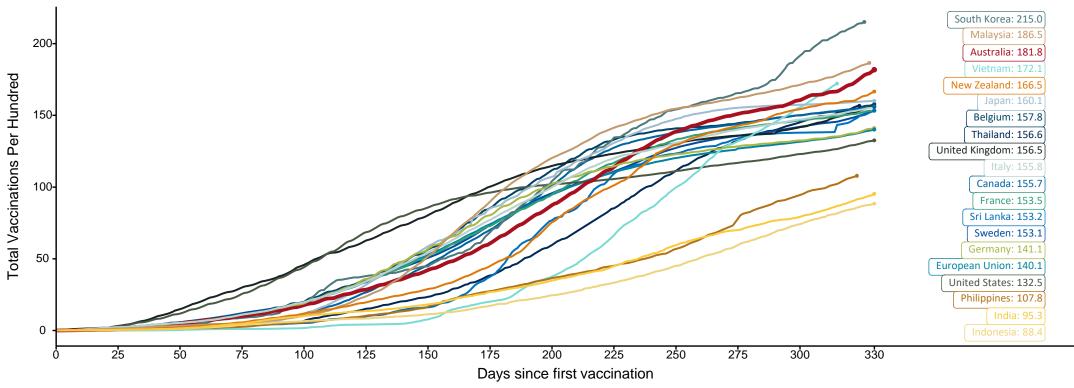


## Doses at equivalent stages of rollout (Day 330)

Data as at: 18 Jan 2022

The x-axis is truncated at the length of Australia's vaccination program. Countries with intermittent reporting have had their doses per 100 imputed to Australia's current stage of rollout. Israel excluded as it is beyond scale of the graph

Cumulative doses administered (18 Jan): 46,720,255



Note: From 15 September 2021, data for Australia includes all doses administered to people 12 and over. Prior to 15 September, data was for 16 and over Due to data revisions, Singapore has been removed from the chart Source: Department of Health (Australia), Our World in Data (international)

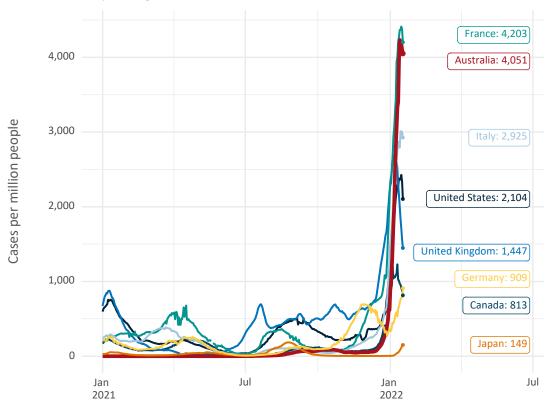
Latest data: 18 January

#### Australia's COVID-19 **Vaccine Roadmap**

## **International data – COVID-19**

Data as at: 18 Jan 2022

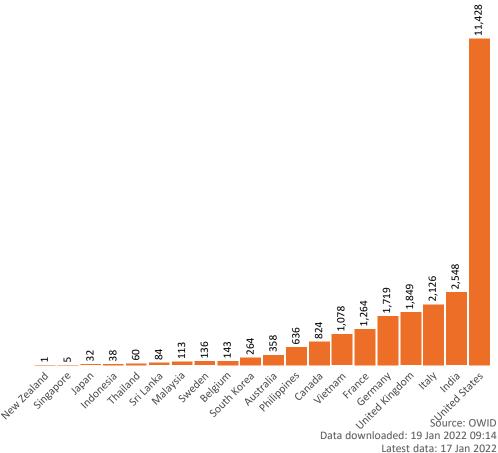
New daily cases per million in 2021, Australia and G7 countries Smoothed - 7 day average



Source: OWID Data downloaded: 19 Jan 2022 09:14

Latest data: 17 Jan 2022

COVID-19 deaths in past 7 days - Australia and select countries



## **Pandemic Response Payments**

Australia's COVID-19 **Vaccine Roadmap** 

> Data as at midnight: 16 Jan 2022 Updated weekly

#### 2.38 million

People have received at least one COVID **Disaster Payment (including ISP200)** 



**Claims granted across** three different payments





**COVID Disaster Payment:** 

5.89 million claims received - 2.19 million individuals paid a total of \$12.59 billion.

\$200 Income Support Payment:

353.000 claims received - 183.000 individuals paid a total of \$268.91 million.

**COVID-19 DISASTER PAYMENTS** 

Pandemic Leave Disaster Payment: 431,000 claims received - 217,000 individuals paid a total of \$295.8 million.



#### **THREE PAYMENTS AVAILABLE**

#### **COVID Disaster Payment**

assisting during a lockdown event in a Commonwealth hotspot.

#### **Income Support Payment** \$200

for income support recipients who lost at least 8 hours of work.

#### **Pandemic Leave Disaster Payment**

for those who have to self-isolate, quarantine or care.

For more information visit: servicesaustralia.gov.au

#### Victoria

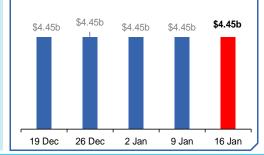
Lockdown (#6) from 6 Aug to 28 Oct Claiming period ended 9 Dec

745,000 people have received at least one COVID Disaster Payment.

\$4.45b paid out as at 16 Jan 2022.

\$17,000 paid in initial and reoccuring payments in the week ending 16 Jan 2022.

Cumulative payments made by State since activation on 8 Jun 2021.



#### **Northern Territory**

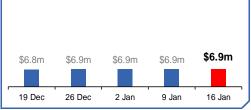
Lockdown (#3) from 16 Nov to 22 Nov Claiming period ends 27 Dec

7,500 people have received at least one **COVID Disaster Payment.** 

\$6.9m paid out as at 16 Jan 2022.

\$3,000 paid in initial payments in the week ending 16 Jan 2022.

Cumulative payments made by Territory since activation on 25 Aug 2021.



#### **New South Wales**

Lockdown from 24 Jun to 10 Oct Claiming period ended 27 Nov

1.08m people have received at least one COVID Disaster Payment.

\$7.48b paid out as at 16 Jan 2022.

\$5,000 paid in initial and reoccuring payments in the week ending 16 Jan 2022.

Cumulative payments made by State since activation on 1 Jul 2021.



#### **Australian Capital Territory**

Lockdown from 12 Aug to 14 Oct Claiming period ended 25 Nov

65,000 people have received at least one COVID Disaster Payment.

\$344.7m paid out as at 16 Jan 2022.

\$0 paid in initial and reoccuring payments in the week ending 16 Jan 2022.

Cumulative payments made by Territory since activation on 20 Aug 2021.



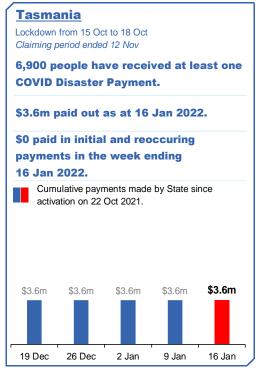
Source: Services Australia 19

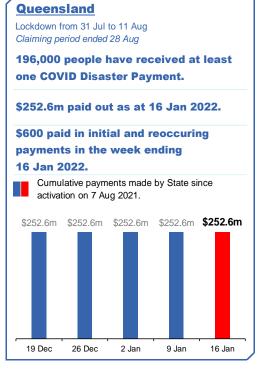
## **Pandemic Response Payments (continued)**

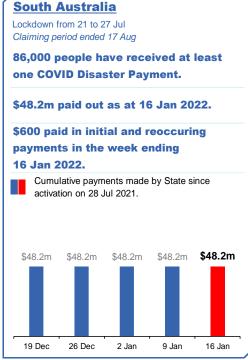
Australia's COVID-19
Vaccine Roadmap

Data as at midnight: 16 Jan 2022 Updated weekly

#### **COVID-19 DISASTER PAYMENTS**







Source: Services Australia 20